

Managing your Road Runner account online

Setting up your account
Adding vehicles to the MID
Accessing your policy documents

Setting up your online account



Register with Road Runner

This is your invitation to register for a **Road Runner** Account. The process is simple and will only take a couple of minutes.

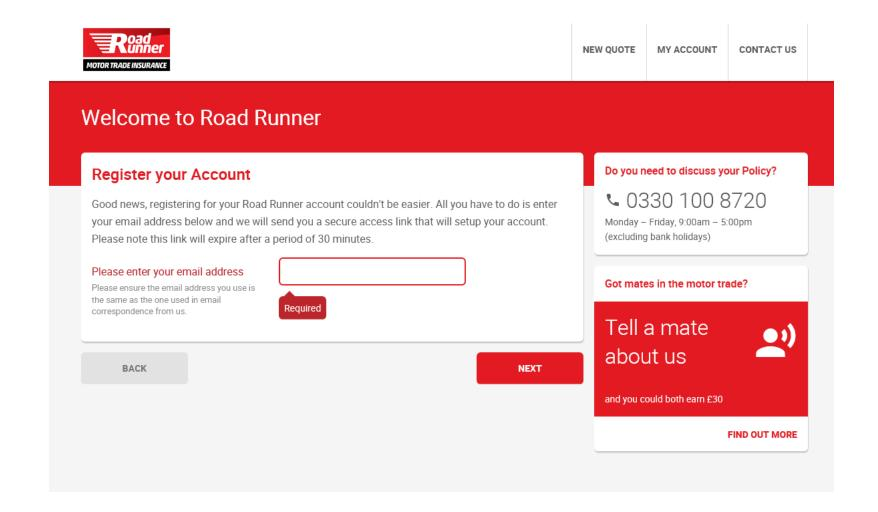
Simply click on the link below and enter your email address when prompted:

https://roadrunner.acturis.com/AWE/Container.aspx?CurrentStep=Register&CurrentWorkflow=StandardB2C

Kind regards,

The Road Runner Team

Road Runner will send you your account access email. Once it arrives in your inbox, click the link.



Enter your email address and click 'Next'. You will then be sent a 'Thank you for registering' email (shown on the next page).



Thank you for registering with Road Runner

Your username is your email address.

Please note this down for future reference

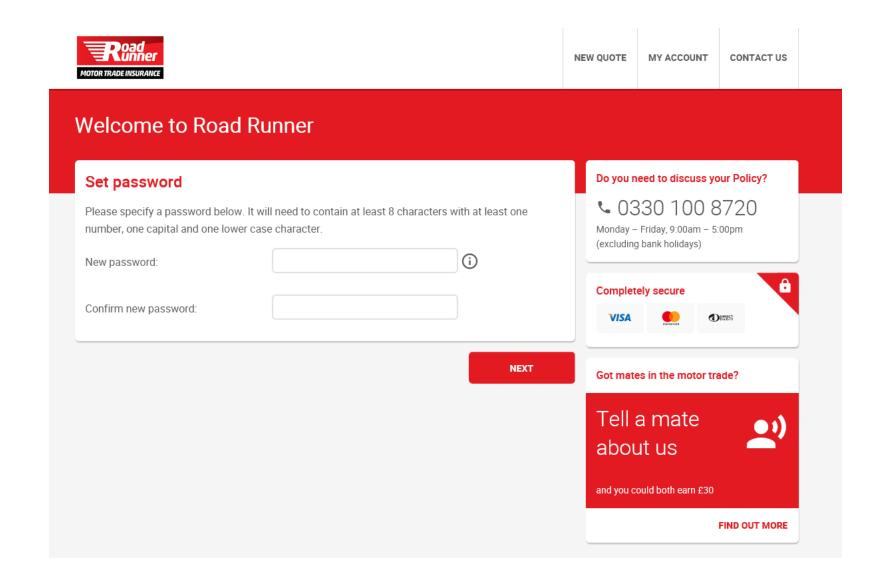
To access your account, please follow the link below:

Take me to my account

Kind Regards,

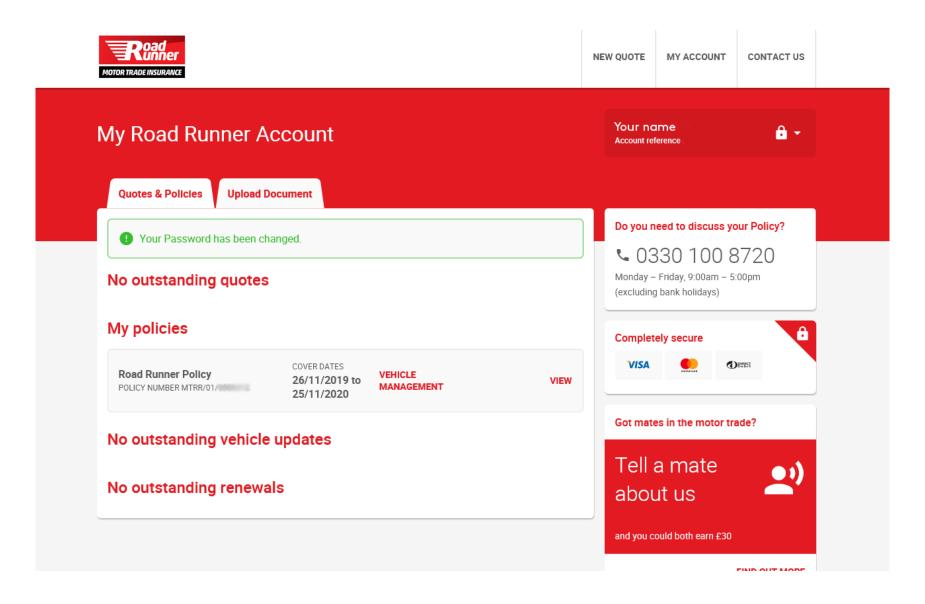
The Road Runner Team

Check your email inbox for the message above. Click 'Take me to my account' to set up a password.



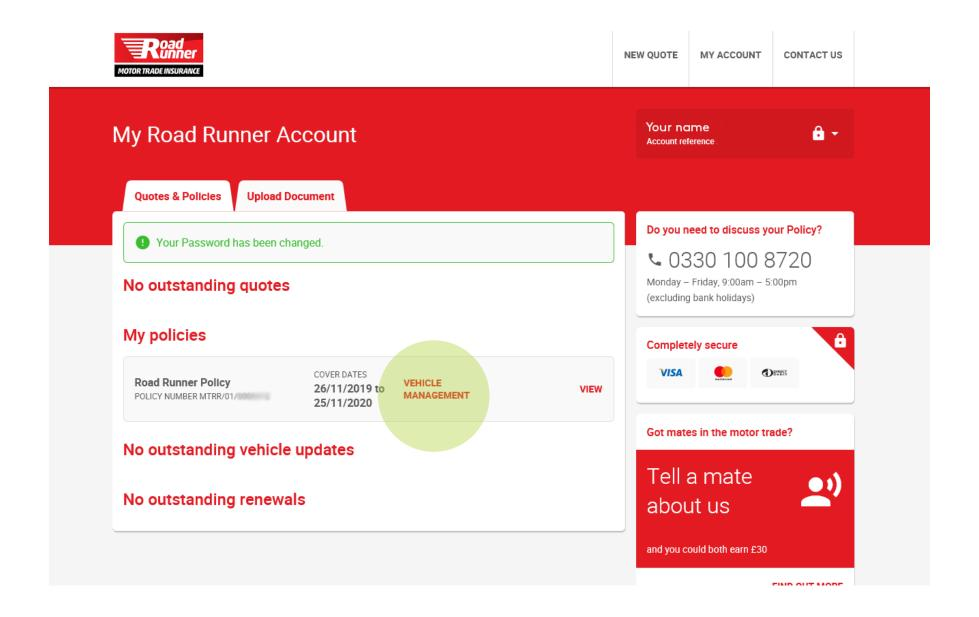
Set the password of your choice, then click 'Next'.

Please note, your password must be 8 characters, including a capital letter and a number.

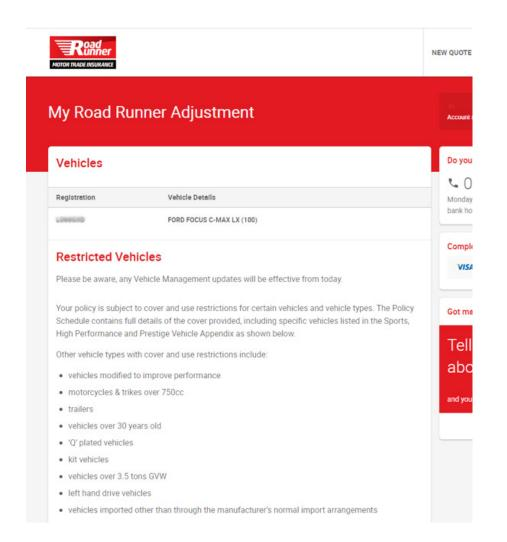


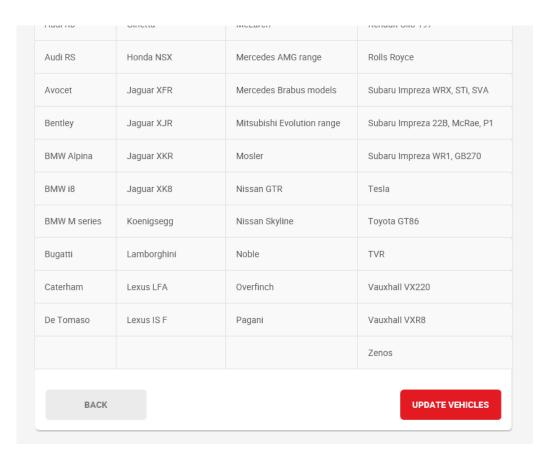
Your Road Runner account should now be set up.

Adding vehicles to your account



To start adding vehicles to your account, click on the 'Vehicle Management' option on your Account dashboard.





Any vehicles you have added will appear at the top of this screen. To Update your vehicles, **scroll down** and click: 'Update Vehicles'

Restricted vehicles

Please be aware that if you are adding a vehicle that is 'restricted' in the Restricted List and Appendix tables shown, the update will be referred to our dedicated team to review.


Important:

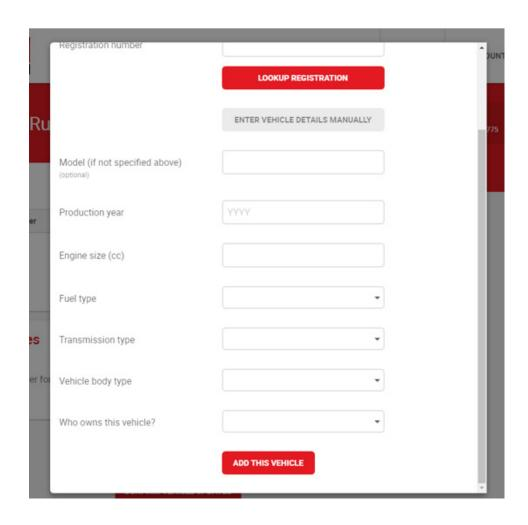
We will be in contact to confirm once cover is in place.

Sports, High Performance and Prestige Vehicle Appendix

These Vehicles are restricted to Motor Trade business use and all drivers under 28 years of age are excluded.

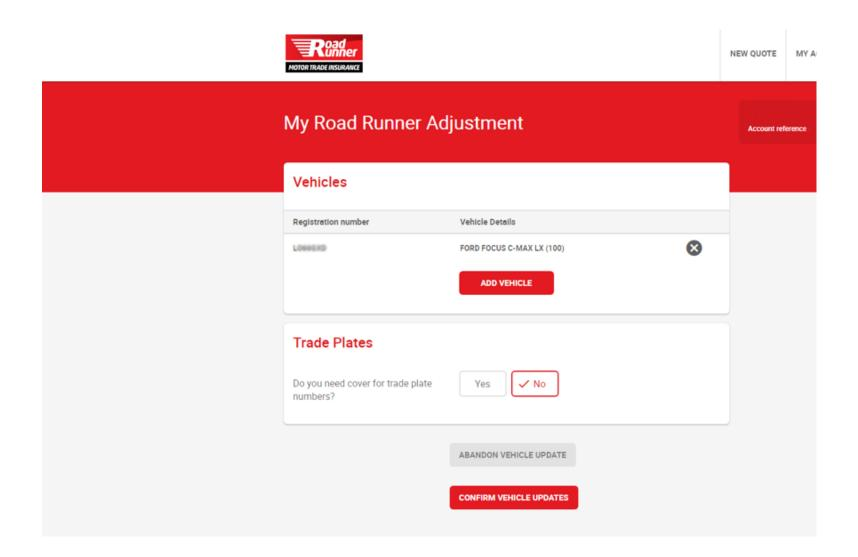
AC F	Ferrari	Lotus	Porsche
			Poiscile
Alfa 8C	Ford Cosworth range	Marcos	Land Rover Discovery range
Ariel F	Ford GT	Maserati	Range Rover Evoque range
Aston Martin	Ford Focus RS	Maybach	Renault Clio 182
Audi R8	Ginetta	McLaren	Renault Clio 197
Audi RS H	Honda NSX	Mercedes AMG range	Rolls Royce
Avocet	Jaguar XFR	Mercedes Brabus models	Subaru Impreza WRX, STi, SVA
Bentley	Jaguar XJR	Mitsubishi Evolution range	Subaru Impreza 22B, McRae, P1
BMW Alpina	Jaguar XKR	Mosler	Subaru Impreza WR1, GB270
BMW i8	Jaguar XK8	Nissan GTR	Tesla
BMW M series	Koenigsegg	Nissan Skyline	Toyota GT86
Bugatti I	Lamborghini	Noble	TVR
Caterham I	Lexus LFA	Overfinch	Vauxhall VX220
De Tomaso I	Lexus IS F	Pagani	Vauxhall VXR8
			Zenos





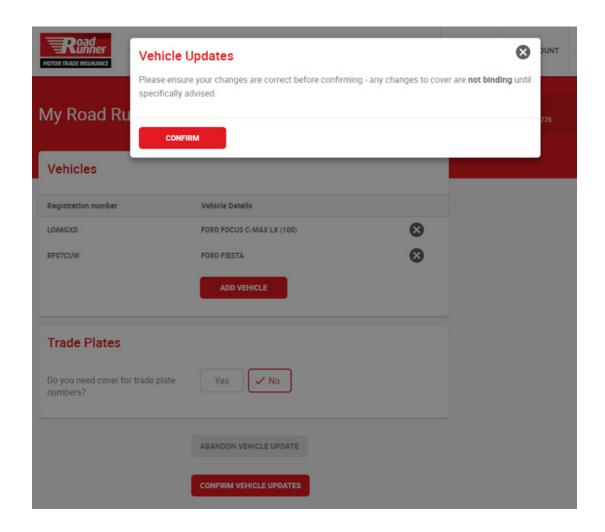
On the left screen above, click on 'Add Vehicle'.

Fill out the Registration number and vehicle details, then click 'Add This Vehicle' (right screen).



You should see the new vehicle in your list. Click the 'X' button to delete a vehicle from your account.

To add another vehicle to the list, click 'Add Vehicle'.

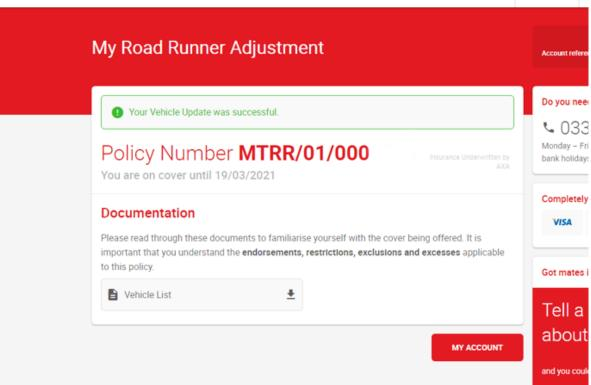


When you have added the vehicles required, click 'Confirm Vehicle Updates'.

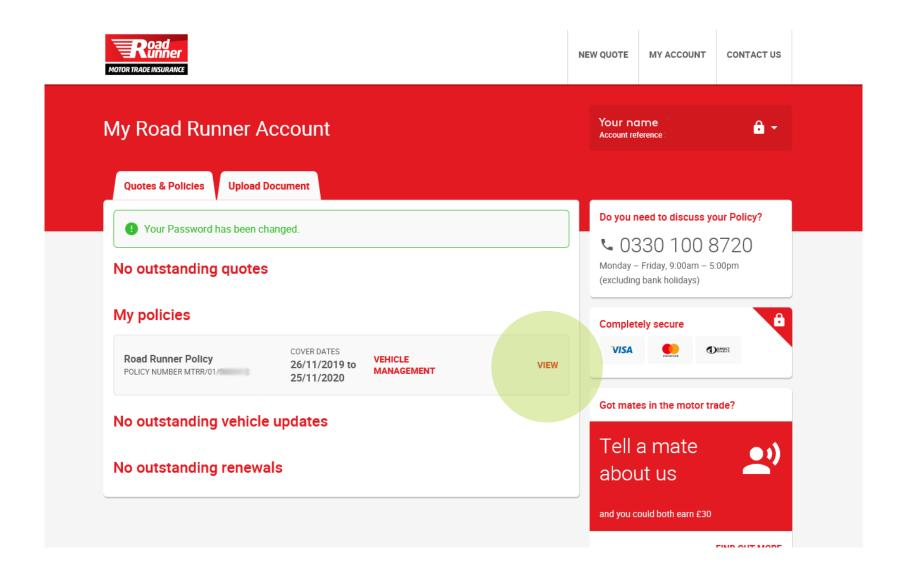
You will need to read and click 'Confirm' on the pop up shown above. *Any changes are not binding until advised.



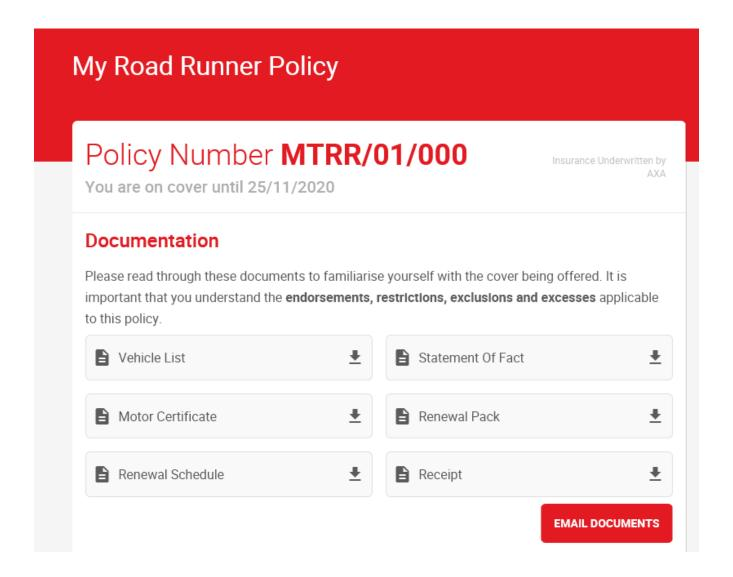




Accessing your documents



You can also access your policy documents. To do this, click on 'View'.



Your policy documents will then be displayed. You can download each one, or email them to yourself.



Call us on 03301 00 87 20

Email us

Renewals - renewals@roadrunnerinsurance.co.uk

Customer Services - cs@roadrunnerinsurance.co.uk